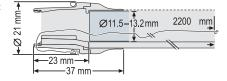
..... FTRD[®] System

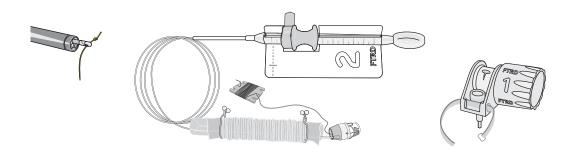
Product descriptions

Key dimensions of the FTRD cap:





The FTRD System consists of the FTRD cap with a ready-to-use mounted FTRD clip and a fitted HF snare at its tip. Included are the hand wheel, thread retriever for easy retrieval of the release thread, and the endoscope sleeve. The applicator cap is mounted on the endoscope with the snare running on the outside of the scope, the sleeve preventing entrapment of any tissue between scope and snare. By turning the wheel the clip will be released through the thread and a new release ring. The target tissue will be firmly immobilized and subsequently cut by the closed snare. The FTRD System is only available in one size, for endoscopes with a diameter of 11.5 – 13.2 mm. The FTRD System is part of the FTRD System Set (Ref. 200.70) that consists of FTRD System, FTRD Grasper and FTRD Marking Probe.





HF coagulation probe for marking the target lesion in preparation of FTRD use. Marking the lesion will facilitate both detection and complete resection of the target tissue.





Grasping forceps for proper grip on the target tissue and precise retrieval of the sample into the applicator cap. The FTRD Grasper is also available separately.



Cap with same dimensions as FTRD cap. It can be used to check the possible application of the FTRD System Set in advance.





Ovesco Endoscopy AG is a medical device company specializing in the fields of flexible endoscopy and endoluminal surgery. Ovesco develops, manufactures, and markets innovative products for the treatment of gastrointestinal disease. Ovesco products stand for therapeutic efficacy and efficient

Ovesco Endoscopy AG Dorfackerstr. 26 72074 Tuebingen/Germany

Phone +49(0)7071 96528-160 Fax +49(0)7071 96528-260 service@ovesco.com

Ovesco Endoscopy USA Inc. 120 Quade Dr Cary, NC 27513 USA

Phone +1 919 651 9449 Fax +1 408 608 2077 customerservice@ovesco-usa.com

www.ovesco.com

000 o v e s c o



FTRD[®]System

Full-Thickness Resection Device for flexible endoscopy

The novel FTRD[®] System for endoscopic Full-Thickness Resection (eFTR) of lesions in the colon and rectum.

- Fast transluminal minimally invasive technique
- Proven OTSC[®] technology for safe tissue closure
- Minimal thermal injury
- Valid histologic evaluation of one en-bloc specimen according to residual tumor (R) classification
- Complete instrument set for endoscopic full-thickness resection procedure

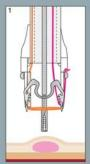
..... FTRD[®] System Set

Full-Thickness Resection Device for flexible endoscopy

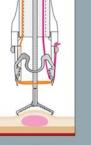
The FTRD System Set is a novel tool for diagnostic and therapeutic full-thickness resection via the flexible endoscope in the colon and rectum. The technology is based on the well-established OTSC System, enabling the endoscopist to resect all layers of suitable lesions including the serosa. The design of the FTRD System ensures that the transection of the tissue happens only after the defect has been closed completely. At no time will abdominal cavity and bowel lumen be in contact.

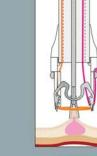
... Procedure

Procedural sequence eFTR of a recurrent sessile adenoma (non-lifting sign) in the descending colon.*

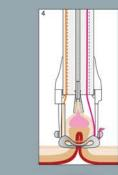




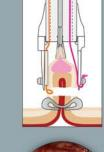




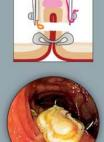
















GRASPER



Example 2: De novo resection after incomplete polypectomy in the descending colon (early carcinoma)*





Example 3: Resection of a relapsed adenoma (HGIEN) in the descending colon (non-lifting sign)*

